


ANTENNAS | OMNI-414 SERIES

OMNI-DIRECTIONAL, MARINE, 4x4 MIMO 5G/LTE ANTENNA

3400 - 3800 MHz

617 - 698 MHz

617 - 3800 MHz, 3.5 dBi







4X4 MIMO









PPLICATION

AREA





Salt Spray

4x4 MIMO capability for improved performance

CBRS Band -40°C to +80°C

- Covers contemporary LTE/5G bands from 617 to 3800 MHz
- UV and saltwater protected for marine and coastal conditions
- Robust and all-weather proof for harsh conditions at sea (IP 68)
- Various 316 stainless steel mounting brackets available optionally

Product Overview

The OMNI-414 is an ultra-wideband antenna, which covers all contemporary LTE/5G frequency bands with excellent balanced gain across all frequencies from 617 to 3800 MHz. The antenna also offers 4x4 MIMO capability from its vertically separated radiating elements, all in the same single radome. The antenna design allows for superior pattern control over the entire frequency range, making the OMNI-414 a true omni-directional 4x4 MIMO antenna, suitable for marine and coastal applications. The antenna also comes with an IP68 protection rating against dust and water ingress, making it ideal for most severe storms at sea. The radome is also fully salt water protected so that it can be used in highly corrosive environments, thanks to the UV stable ASA radome material. The OMNI-414 guarantees signal reception almost everywhere and is usable in all part of the world. The ultra-wideband performance makes the antenna future proof, as it covers LTE Band 71 (617 to 698 MHz) as well as the CBRS bands from 3400 to 3800 MHz for inland use.

1

Features

- 4x4 MIMO capable for improved performance
- Wideband omni-directional antenna (617 to 3800 MHz)
- Includes Band 71 (617 to 698 MHz) and 3.5 GHz 5G band
- Robust and weather resistant enclosure with IP 68 rating
- UV and salt-water resistant enclosure

Application Areas

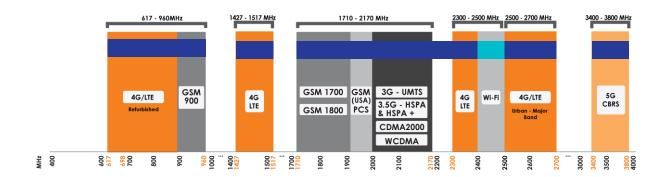
- Marine applications: Yachts / Boats / Ferries
- Enhanced LTE/4G and 5G reception
- Increase system transmission reliability
- High-end industrial grade router applications
- Industrial and commercial LTE/5G deployment
- Agricultural and farming LTE/5G data distribution





Frequency Band

The OMNI-414 is an Omni-directional antenna that works from 617 - 960 MHz | 1427 - 1517 MHz | 1710 - 2700 MHz | and | 3400 - 3800 MHz |



Indicates the LTE bands on which OMNI-414 works



Indicates the WI-FI bands on which OMNI-414 works

Antenna Overview

	LTE
Ports	4
SISO / MIMO	MIMO
Frequency Bands	617 MHz - 3800 MHz
Polarisation	Linear (Vertical)
Peak Gain	3.5 dBi
Coax Cable Type	2 x Twin HDF 195
Coax Cable Length	2m
Connector Type	SMA (M)

^{*}The coax cable & connector are factory mounted to the antenna



Electrical Specification

Frequency Bands: 617 - 960 MHz

1427 - 1517 MHz

1710 - 2700 MHz

3400 - 3800 MHz

Gain (Max): -0.5 dBi @ 617 - 960 MHz

1 dBi @ 1427 - 1517 MHz

3.5 dBi @ 1710 - 2700 MHz

1.8 dBi @ 3400 - 3800 MHz

Gain (Mean): -2 dBi @ 617 - 960 MHz

-1 dBi @ 1427 - 1517 MHz

0.5 dBi @ 1710 - 2700 MHz

0 dBi @ 3400 - 3800 MHz VSWR: <2:1

across 90% of the bands

Feed Power Handling: 10 W

Input Impedance: 50 Ohm (nominal)

Polarisation: Linear Vertical

Coax Cable Loss: 0.385 dB/m @ 900 MHz 0.507 dB/m @ 1500 MHz

0.565 dB/m @ 1800 MHz 0.666 dB/m @ 2400 MHz 0.788 dB/m @ 3000 MHz

DC Short: Yes

Product Box Content

Antenna: A-OMNI-0414-V1-01

Mounting Bracket: 1" (14 TPI) Marine Adapter

(BRKT-40)

& L-bracket (Ø30-50mm Pole)

Ordering Information

Commercial Name: OMNI-414

Order Product Code: A-OMNI-0414-V1-01

EAN Number: 6009710923504 **Mechanical Specification**

Product Dimensions: 750 mm x Ø75 mm (Incl. BRKT-40)

Packaged Dimensions: 705 mm x 150 mm x 100 mm

0.86 kg Weight:

Packaged Weight: 1.90 kg

UV Stable Marine ASA **Radome Material:**

Radome Colour: **Brilliant White**

Pantone P 179-1C

Mounting Type: Standard 1" -14 TPI marine mount &

Wall/pole mount

Environmental Specifications, Certification & Approvals

Wind Survival: <160 km/h

Temperature Range (Operating): -40°C to +80°C

Environmental Conditions: Outdoor/Indoor

Water Ingress Protection Ratio/Standard: IP 68

MIL-STD 810G/ASTM B117 Salt Spray:

Operating Relative Humidity: Up to 98%

Storage Humidity: 5% to 95% - non-condensing

Storage Temperature: -40°C to +80°C

Enclosure Flammability Rating: UL 94-HB

Impact Resistance: IK 08

Complies with CE and RoHS standards **Product Safety &** Environmental:

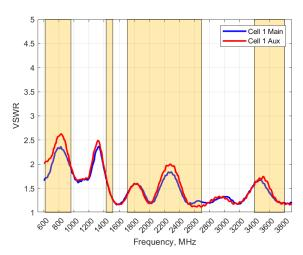






Antenna Performance Plots

VSWR: Cell 1



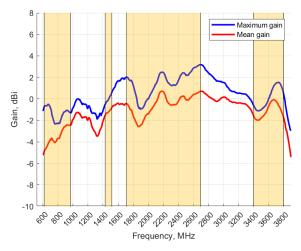
Voltage Standing Wave Ratio (VSWR)*

VSWR is a measure of how efficiently radio-frequency power is transmitted from a power source, through a transmission line, into a load. In an ideal system, 100% of the energy is transmitted which corresponds to a VSWR of 1:1.

The OMNI-414 delivers superior performance across all bands with a VSWR of 2:1 or better across 90% of the bands.

*VSWR measured with a 2m low loss cable

GAIN (EXCLUDING CABLE LOSS)



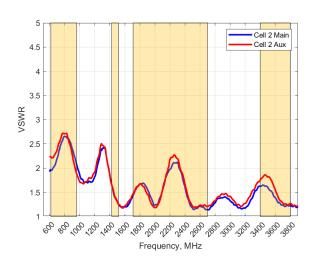
Gain⁺ in dBi

3.5 dBi is the peak gain across all bands from 617 - 3800 MHz

Gain @ 617 – 960 MHz (Max; Mean): -0.5 dBi ; -2 dBi Gain @ 1427-1517 MHz (Max; Mean): 1 dBi ; -1 dBi Gain @ 1710 – 2700 MHz (Max; Mean): 3.5 dBi ; 0.5 dBi Gain @ 3400 – 3800 MHz (Max; Mean): 1.8 dBi ; 0 dBi

*Antenna gain measured with polarisation aligned standard antenna

VSWR: Cell 2



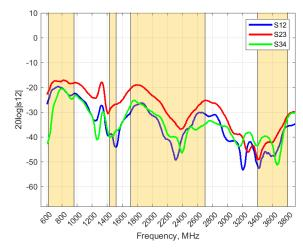
Voltage Standing Wave Ratio (VSWR)*

VSWR is a measure of how efficiently radio-frequency power is transmitted from a power source, through a transmission line, into a load. In an ideal system, 100% of the energy is transmitted which corresponds to a VSWR of 1:1.

The OMNI-414 delivers superior performance across all bands with a VSWR of 2:1 or better across 90% of the bands.

*VSWR measured with a 2m low loss cable

ISOLATION

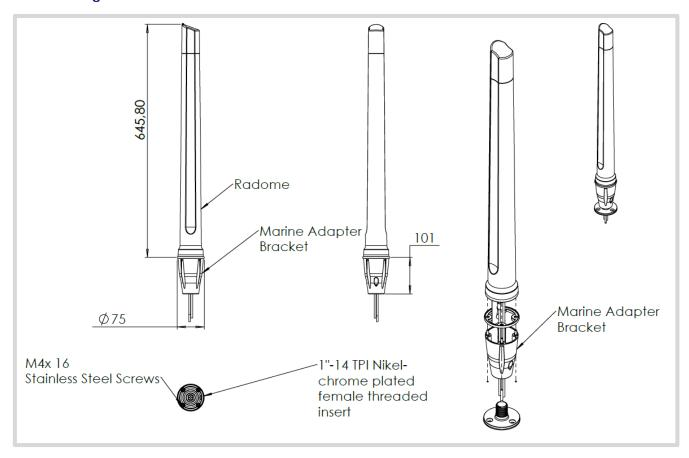


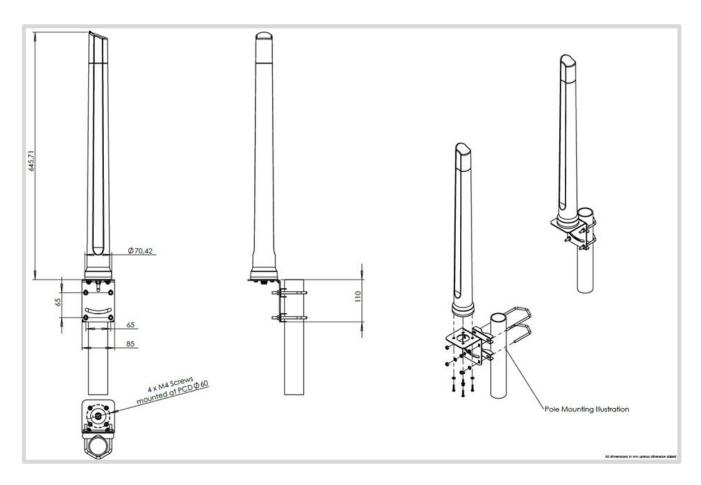
Isolation

Isolation is a measure of the amount of energy leaked from one port to another. In an ideal case no energy should leak from port one to port another.



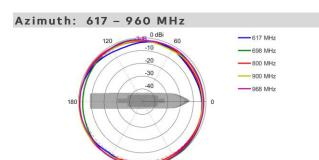
Technical Drawings

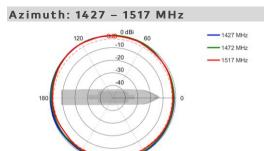


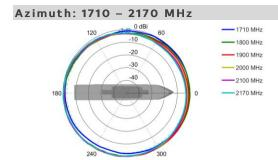


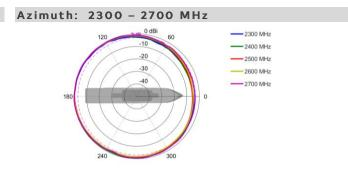


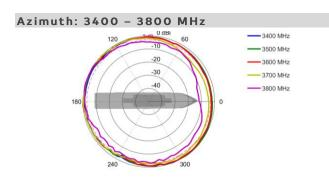
Radiation Patterns

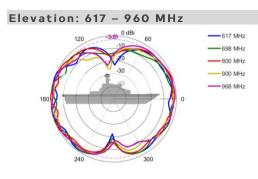


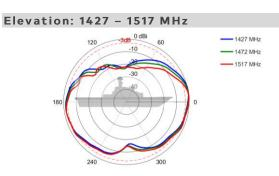


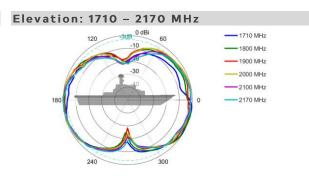





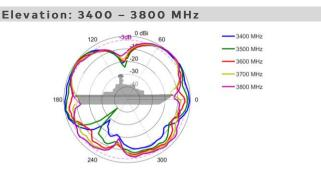






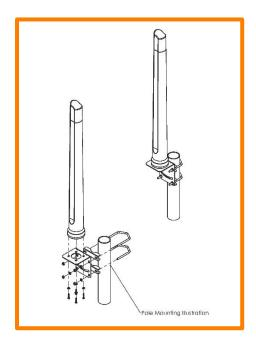






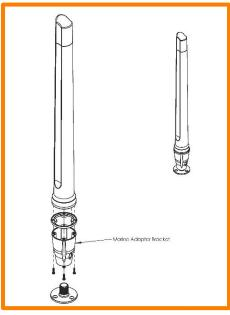


Mounting Options



Pole Mount

L-Bracket 316 Stainless Steel – included (for Ø 30-50mm pole)



Marine Bracket Mount

1" -14 TPI female adapter - included

Mounts to standard marine brackets:

BRKT-37: Flat Mount - Optional

BRKT-38: Ratchet Mount - Optional

BRKT-39: Rail Mount - Optional

See Optional Accessories below

Also available: BRKT-41 with 1.25" - 11TPI female adapter (Optional)

See Accessories below



Additional Accessories



BRKT-37

Marine flat mount antenna bracket 1"-14TPI 316 Stainless Steel



BRKT-38

Marine ratchet rail mount antenna bracket 1"-14TPI 316 Stainless Steel



BRKT-39

Heavy duty marine mount antenna bracket 1"-14TPI 316 Stainless Steel

See accessories technical specifications on www.poynting.tech

CONTACT POYNTING

Poynting Antennas (Pty) Ltd - Head Office

Unit 4, N1 Industrial Park, Landmarks Avenue, Samrand, 0157, South Africa

Phone: +27 (0) 12 657 0050 E-mail: info@poynting.tech

International Email: sales-global@poynting.tech

Poynting Europe

Regus Business Center Neue Messe Riem Kronstadter Straße 4 81677 München Germany

E-mail: sales-europe@poynting.tech

Phone: +49 89 7453 9002

Poynting USA

1804 Owen Court, Suite 104, Mansfield, TX 76063 USA

Phone: +1 817 533-8130 E-mail: sales-us@poynting.tech